Introduction

Evaluation of

The mod

Prediction

Next steps

references

Performance Evaluation and Export Promotion Agencies: Does one size fit all?

Mauro Boffa, Matteo Fiorini and Bernard Hoekman

European University Institute

ERWIT Conference St Gallen. June, 2018

This project has received funding from the European Union's Horizon 2020, grant agreement No 770680





Boffa, Fiorini and Hoekman Evaluation of EPAs ERWIT St Gallen

Background

Introduction

Evaluation of

The mo

Dandiskin.

Nevt sten

D-f----

- Horizon 2020 project on EU external policy coherence
- How does trade policy affect realization of foreign policy objectives (labor standards, etc.)
- How does EU commercial policy interact with Member State policies? Complements? Substitutes?
- Policy recommendations to enhance coherence of EU external policies



Export promotion agencies

Introduction

Evaluation of

The mo

Prediction

Next step

IACVE SECE

- Export promotion agencies (EPAs) are a common instrument of national economic diplomacy
- Need to understand the goals set for EPAs, what they do and how effective they are
- Will be influenced by the evaluation criteria used by governments
- And by political economy factors
- Evaluation criteria differ across countries



Research questions

Introduction

Evaluation of EPAs in the data

The mo

David

Next step

Reference

• How do evaluation mechanisms shape the activities of EPAs?

• What role do they play as a determinant of national EPA budgets?

 (down the road...) A case for greater monitoring or coordination at EU level?

What we do

Introduction

Evaluation of EPAs in the data

The mo

D 11 ...

Next step

Characterize the evaluation mechanisms that are observed

 Propose a multi-tasking principal agent problem to study distribution of EPA effort across firms and EPA characteristics (size of the budget)

- Main ingredients of the model:
 - scalability of tasks required by small firms
 - heterogeneous firms (export capacity)
 - heterogeneous political benefits to the GVT from different firms
- GVT evaluates the EPA based on a noisy signal of effort: we use the signal function to model different evaluation mechanisms
- Compare the activities and characteristics of EPAs under alternative performance indicators



Boffa, Fiorini and Hoekman Evaluation of EPAs ERWIT St Gallen

What we find

Introduction

Evaluation of EPAs in the data

THE HIOUC

Prediction

Next steps

- Two primary performance indicators apply to EPAs: value of exports (output-based) and customer satisfaction (input-based)
- In cases where exports are very volatile, performance evaluation mechanisms will not incentivize EPAs to increase their effort
- More generally, EPA efforts are influenced by evaluation mechanisms and depend on political benefits to the GVT, the scalability of EPA tasks and the export premium of large firms
- In an environment with low-productivity, politically influential large firms, the output based mechanism works better in incentivizing effort to assist large firms
- The size of EPA budgets depends on the evaluation mechanism.
 In presence of large political benefits of EPA support activities,
 the customer satisfaction mechanism will result in a larger incentive budget. Data are consistent with this result



Boffa, Fiorini and Hoekman Evaluation of EPAs ERWIT St Gallen

Related literature

Introduction

Evaluation of EPAs in the data

The model

Prediction

Next step

 Theoretical papers focused on justification for (existence of) EPAs

 Empirical analysis of the impact of EPA activities on exports and which firms benefit



Rationale for EPAs

Introduction

Evaluation of

The mod

Prediction

Next step

 Provide information and allow for better matching between buyers and sellers (given international trade as a network, Rauch, 1999)

- From a development perspective, EPAs may help firms discover what they are good at (Hausmann & Rodrik, 2003)
- Cagé & Rouzet (2015): if buyers cannot observe the quality of the product before purchase, GVT intervention can help high-quality firms get discovered



Effect of EPA activities

Introduction

Evaluation of EPAs in the data

The mod

Prediction

Next step

- Munch & Schaur (2018): data on Danish firms ⇒ export promotion increases sales, value added, employment and productivity
- Lederman et al. (2016): data for LA countries ⇒ export promotion helps non-exporter firms to enter foreign markets, increases survival rates, little effect on the intensive margin of exporters (similar results by Volpe Martincus & Carballo (2010) for Peruvian firms)
- Broocks & Van Biesebroeck (2017): data for Belgian firms ⇒ show that export promotion helped firms start to export outside the EU
- Lederman et al. (2010): survey of EPAs in 106 countries ⇒ find decreasing export returns to EPA budgets
- Small and medium sized firms appear to experience higher returns from EPA activities Volpe Martincus & Carballo (2010)
- Olarreaga et al. (2017): survey of EPAs ⇒ heterogeneous returns across countries depending on EPAs institutional design (evaluation mechanisms not included)

Boffa, Fiorini and Hoekman Evaluation of EPAs ERWIT St Gallen

Data on EPAs

Introduction

Evaluation of EPAs in the data

The mod

D 11 ...

Next sten

Reference

 ITC/World Bank surveys, last round in 2010. Olarreaga et al. (2017) extend the survey for 13 European countries

 19 questions concerning expenditures, activities, strategic objectives and impact evaluation

In total 108 EPAs participated



EPAs with an evaluation mechanism in place

Introduction

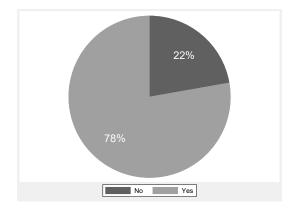
Evaluation of EPAs in the data

The mod

Dradiction

Next step

Reference



Source: Olarreaga et al. (2017).

Note: The figure plots the answer to the question on impact evaluation mechanisms in 2010. 95 countries responded either yes or no to the question.



Boffa, Fiorini and Hoekman Evaluation of EPAs ERWIT St Gallen

Performance indicators applied to EPAs

Industrial Continue

Evaluation of EPAs in the data

The mode

Dandinkina

Next steps

	Mode value	Frequency
Value of Exports	1st	53%
Number of Exporters	2nd	28%
Number of Clients	2nd	25%
Client Satisfaction	1st	30%
Other	Not important	37%

Source: Olarreaga et al. (2017).

 $\begin{tabular}{ll} \textbf{Note:} The table calculates the ranking most frequently given to the key performance indicators. The survey asked to rank the objectives from 1st to 5th, $$$

allowing for ties.



Boffa, Fiorini and Hoekman Evaluation of EPAs ERWIT St Gallen

Relationship between evaluation mechanisms

Introduction

Evaluation of EPAs in the data

The mod

Dradiction

Next step:

Reference

	Value of Exports	Number of Exporters	s N	lumber of Clients	Clients	' satisfaction
Value of Exports	1		T			
Number of Exporters	0.28	1				
Number of Clients	not significant	0.32		1		
Clients' satisfaction	-0.05	0.23		0.45		1

Source: Olarreaga et al. (2017).

Note: The table calculates the Spearman rank correlation between the rank of

the objectives given by EPAs in the questionnaire.



Multitasking Principal-Agent: ingredients I

Introduction

Evaluation of EPAs in the data

The model

Dradictio

Next step

Reference

We follow Holmstrom & Milgrom (1991)

- Government (the principal) and the EPA (the agent)
- Principal risk neutral
- Agent risk averse, with CARA utility $u(w) = -e^{-rw}$
- Reduced form economy with N heterogeneous firms



Multitasking Principal-Agent: ingredients II

Introduction

Evaluation of EPAs in the data

The model

Dradiction

Next step

Reference

ullet EPA chooses to exert efforts on firms (tasks) $oldsymbol{t} = egin{bmatrix} t_1 \dots t_N \end{bmatrix}$

• EPA convex private cost C(t)

• Government concave political benefit B(t) with $\nabla B(t) = [B_1 \dots B_N]$



Multitasking Principal-Agent: ingredients III

Introduction

Evaluation of

The model

Predictio

Next step

Reference

ullet Effort $oldsymbol{t}$ not observable by the Government

$$ullet$$
 Signal: $extbf{ extit{x}} = oldsymbol{\mu(t)} + \epsilon$

$$m{\mu}(\cdot): \mathbb{R}^N o \mathbb{R}^K$$



Multitasking Principal-Agent: ingredients VI

Introduction

Evaluation of

The model

Predictio

Next step

D. C.

ullet Linear compensation scheme for the EPA ${\it w}=lpha^t \mu({\it t})+eta$

 The principal will maximize its objective subject to the incentive compatibility constraints

• Solution: (α, t)

ullet We solve this model for two evaluation mechanisms $\mu(t)$



A simple case: 3 firms, cost of the agent

Introduction

Evaluation of

The model

Predictio

Next step:

Reference

- Firms 1 and 2 are small, firm 3 is large
- \bullet Small firms enter the cost function symmetrically. Convexity is guaranteed for $\rho < 1$

$$C(\mathbf{t}) = \frac{1}{2} (t_1^2 + t_2^2 + t_3^2) - \rho t_1 t_2, \tag{1}$$

$$\nabla C(\boldsymbol{t}) = \begin{bmatrix} t_1 - \rho t_2 & t_2 - \rho t_1 & t_3 \end{bmatrix}, \quad H(\boldsymbol{t}) = \begin{bmatrix} 1 & -\rho & 0 \\ -\rho & 1 & 0 \\ 0 & 0 & 1 \end{bmatrix} \quad (2)$$



Solution of the model: value of exports I

Introduction

Evaluation of

The model

Dradictio

Next sten

Reference

• Effort maps stochastically to total exports in a linear fashion:

$$x = \mu(\mathbf{t}) + \epsilon = t_1 + t_2 + \underbrace{\eta}_{\mathsf{premium}} t_3 + \epsilon, \quad \epsilon \sim N\left(0, 2\sigma_s^2 + \sigma_l^2\right),$$

Principal maximizes joint surplus under incentive compatibility constraints

$$\max_{(\boldsymbol{t},\alpha)} \ \Pi(\boldsymbol{t}) = B(\boldsymbol{t}) - C(\boldsymbol{t}) - \frac{1}{2}\alpha^2 r Var(\epsilon)$$
 s.t. $\boldsymbol{t} \in \arg\max_{\boldsymbol{z}} \left(\alpha\mu(\boldsymbol{z}) - C(\boldsymbol{z})\right)$



Solution of the model under value of exports II

Introduction

Evaluation of

The model

Prediction

Next steps

References

$$lpha^* = rac{B_1 + B_2 + (1 -
ho)\eta B_3}{2 + (1 -
ho)(\eta^2 + rVar(\epsilon))}$$
 $t_1^* = rac{lpha^*}{1 -
ho}$
 $t_2^* = rac{lpha^*}{1 -
ho}$
 $t_3^* = lpha^* \eta$

Comparative statics

Introduction

Evaluation of EPAs in the data

The model

Prediction

Next step:

Reference

The EPA's effort toward all firms (t_1^*, t_2^*, t_3^*) and the incentive part of the EPA's budget $(\alpha^*\mu(\boldsymbol{t}^*))$ are

- increasing in the the way the Government's political benefit responds to effort across firms: B_1, B_2, B_3
- decreasing in the variance of exports



Trade-off between export capacity and scalability

Introduction

Evaluation of

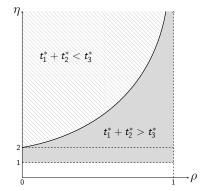
The model

Predictio

Next steps

.

The EPA's effort toward small firms $t_1^* + t_2^*$ is larger than the effort to the large firm $t_3^* \iff \eta < 2/(1-\rho)$





Solution of the model: customer satisfaction I

Introduction

Evaluation of

The model

. . . .

NI----

Reference

The GVT asks firms about EPA services

$$\mathbf{x} = \begin{bmatrix} t_1 \\ t_2 \\ t_3 \end{bmatrix} + \begin{bmatrix} \epsilon_1 \\ \epsilon_2 \\ \epsilon_3 \end{bmatrix}, \quad \boldsymbol{\epsilon} \sim N \left(\mathbf{0}, \begin{bmatrix} \sigma_s^2 I_2 & 0 \\ 0 & \sigma_l^2 \end{bmatrix} \right)$$

Principal maximizes joint surplus under incentive compatibility constraints

$$\max_{(\boldsymbol{\alpha}, \boldsymbol{t})} \quad \Pi(\boldsymbol{t}) = B(\boldsymbol{t}) - C(\boldsymbol{t}) - \frac{1}{2}r \begin{bmatrix} \alpha_1 & \alpha_2 & \alpha_3 \end{bmatrix} \begin{bmatrix} \sigma_s^2 I_2 & 0 \\ 0 & \sigma_I^2 \end{bmatrix} \begin{bmatrix} \alpha_1 \\ \alpha_2 \\ \alpha_3 \end{bmatrix}$$

s.t.

$$t \in \underset{(z)}{\operatorname{arg \, max}} \ \alpha_1 z_1 + \alpha_2 z_2 + \alpha_3 z_3 - C(z)$$



Solution of the model: customer satisfaction II

Introduction

Evaluation of

The model

D . P. . . .

Next steps

References

$$\tilde{\alpha}_1 = \frac{B_1}{1 + (1 - \rho)r\sigma_s^2}$$

$$\tilde{\alpha}_2 = \frac{B_2}{1 + (1 - \rho)r\sigma_s^2}$$

$$\tilde{\alpha}_3 = \frac{B_3}{r\sigma_l^2 + 1}$$

$$\tilde{t}_1 = \frac{\tilde{\alpha}_1}{1 - \rho}$$

$$\tilde{t}_2 = \frac{\tilde{\alpha}_2}{1 - \rho}$$

$$\tilde{t}_3 = \tilde{\alpha}_3$$

Trade-off between political benefits

Introduction

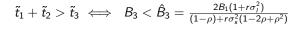
Evaluation of

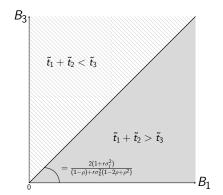
The model

D 11 ...

Next steps

Deference





Slope increases with ρ



Comparing evaluation mechanisms I

Introduction

Evaluation of EPAs in the data

The mo

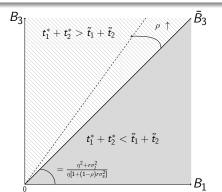
Prediction

Next step

Reference

Observation 1

The EPA's effort toward small firms is higher under evaluation mechanisms based on total exports if $B_3 > \bar{B}_3 = \frac{B_1(\eta^2 + r\sigma_I^2)}{\eta[1 + (1 - \rho)r\sigma_s^2]}$. Moreover $\partial \bar{B}_3/\partial \rho > 0$ and $\partial \bar{B}_3/\partial \eta > (<)0 \iff \eta > (<)\sqrt{r\sigma_I^2}$.





Comparing evaluation mechanisms II

Introduction

Evaluation of

The mo

Prediction

Next step

Reference

Observation 2

The EPA's effort toward the large firm is higher under evaluation mechanisms based on total exports if either B_3 is small enough or B_1 is large enough.



Comparing evaluation mechanisms III

Introduction

Evaluation of EPAs in the data

The mo

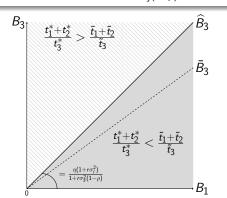
Prediction

Next step

Reference

Observation 3

The ratio between total EPA's effort toward small firms and effort toward the big firm $(\frac{t_1+t_2}{t_3})$ is higher under evaluation mechanisms based on total exports if $B_3 > \widehat{B}_3 = \frac{B_1\eta(1+r\sigma_1^2)}{1+r\sigma_2^2(1-\rho)} > \bar{B}_3$.





Comparing evaluation mechanisms IV

Introduction

Evaluation of

The mo

Prediction

Next step

reference:

Observation 4

For any given β , if at least one marginal political benefit (B_3 or B_1) is high enough, the EPA's budget is greater under the customer satisfaction evaluation mechanism.



Budgets and evaluation mechanisms

The model

Prediction

KPI ranked 1st Number of countries Av. budget (in USD) Av. number of employees						
Value of exports	42	32 millions	210			
Clients' satisfaction	23	47 millions	302			

Source: Olarreaga et al. (2017).

Note: Some countries may rank two or more objectives 1st, in this case we

include them in both categories, so the averages are not biased.



To do

Introduction

Evaluation of

The mod

Prediction

Next steps

• Descriptives on relevant parameters $(\eta, \rho, B, \sigma_s^2, \sigma_l^2)$ across EU countries

- productivity of firms
- geographic diversification / homogeneity of products
- GVT preferences (political benefit function)
- volatility of export performance
- ullet Implications for EPAs of alternative evaluation mechanisms $\mu(\cdot)$



A role for the EU?

Next steps

- ullet Endogeneity of $\mu(\cdot)$ (GVT changes evaluation to maximize political benefit)
- Potential for coordination at EU level (welfare enhancing commitment device?)
- Discussion of FU-evaluation mechanism in the context of the FU TPO network
- Implications for design of EU-level economic diplomacy



References I

Introduction

Evaluation of EPAs in the data

The mode

Prediction

References

Broocks, A., & Van Biesebroeck, J. (2017). The impact of export promotion on export market entry. *Journal of International Economics*, 107, 19–33. URL: http://linkinghub.elsevier.com/retrieve/pii/S0022199617300351.doi:10.1016/j.jinteco.2017.03.009.

Cagé, J., & Rouzet, D. (2015). Improving "national brands":
Reputation for quality and export promotion strategies. *Journal of International Economics*, 95, 274–290. URL:

http://linkinghub.elsevier.com/retrieve/pii/ S0022199614001585. doi:10.1016/j.jinteco.2014.12.013.

- Hausmann, R., & Rodrik, D. (2003). Economic development as self-discovery. *Journal of Development Economics*, 72, 603-633. URL: http://linkinghub.elsevier.com/retrieve/pii/S030438780300124X. doi:10.1016/S0304-3878(03)00124-X.
- Holmstrom, B., & Milgrom, P. (1991). Multitask principal-agent analyses: Incentive contracts, asset ownership, and job design. *Journal of Law, Economics, & Organization*, 7, 24–52.

References II

Introduction

Evaluation of EPAs in the data

The mod

Frediction

References

Lederman, D., Olarreaga, M., & Payton, L. (2010). Export promotion agencies: Do they work? *Journal of Development Economics*, 91, 257-265. URL: http://linkinghub.elsevier.com/retrieve/pii/S0304387809000935. doi:10.1016/j.jdeveco.2009.09.003.

Lederman, D., Olarreaga, M., & Zavala, L. (2016). Export promotion and firm entry into and survival in export markets. *Canadian Journal of Development Studies / Revue canadienne d'études du développement*, 37, 142–158. URL: http://www.tandfonline.com/doi/full/10.1080/02255189.2016.1131671. doi:10.1080/02255189.2016.1131671.

Munch, J., & Schaur, G. (2018). The effect of export promotion on firm-level performance. *American Economic Journal: Economic Policy*, 10, 357–87. URL: http:

//www.aeaweb.org/articles?id=10.1257/pol.20150410.

doi:10.1257/pol.20150410.



References III

Introduction

Evaluation of EPAs in the data

The mo

Prediction

Next step

References

Olarreaga, M., Sperlich, S., & Trachsel, V. (2017). Export promotion: What works? FERDI Working Paper Development Policy No 184.

Rauch, J. E. (1999). Networks versus markets in international trade. Journal of international Economics, 48, 7–35.

Volpe Martincus, C., & Carballo, J. (2010). Beyond the average effects: The distributional impacts of export promotion programs in developing countries. *Journal of Development Economics*, 92, 201–214. URL: http://linkinghub.elsevier.com/retrieve/pii/S0304387809000182.

doi:10.1016/j.jdeveco.2009.02.007.

